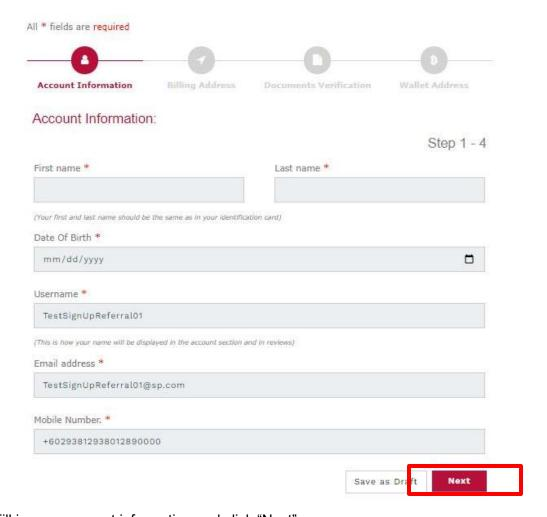
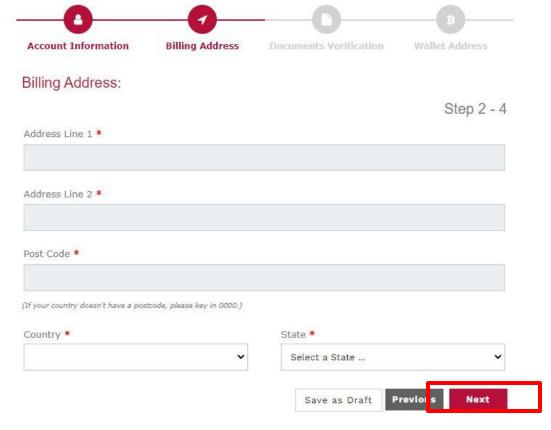
## **QUICK GUIDE TO VERFICATION PROCESS**



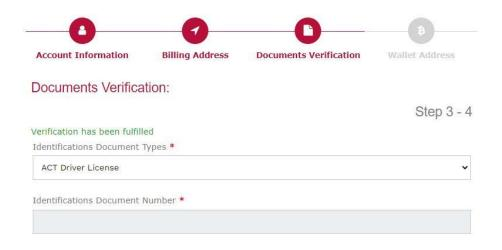
Step 1: Login into your account & select "My Profile".



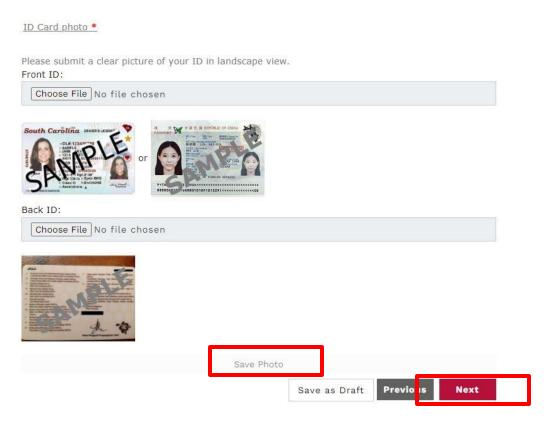
Step 2: Fill in your account information and click "Next".



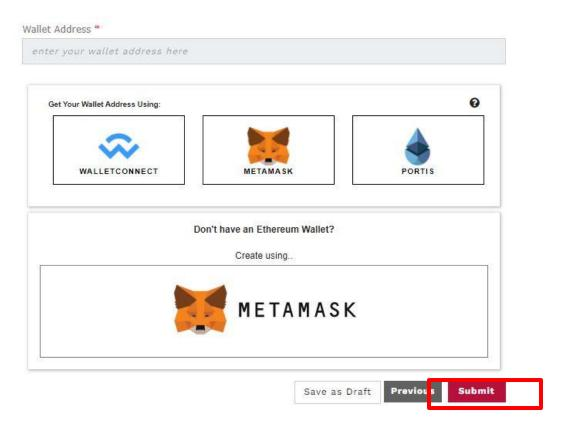
Step 3: Fill in your Billing Address and click "Next".



Step 4: Select your Document Types and fill in your ID number.



**Step 5:** Upload your ID photo and click "Save Photo". Then click "Next" to proceed.



**Step 6**: Fill in your wallet address and click "Submit" to submit your information.

You may connect your wallet address by using Metamask / WalletConnect. If you do not have wallet address, you may create using Metamask.